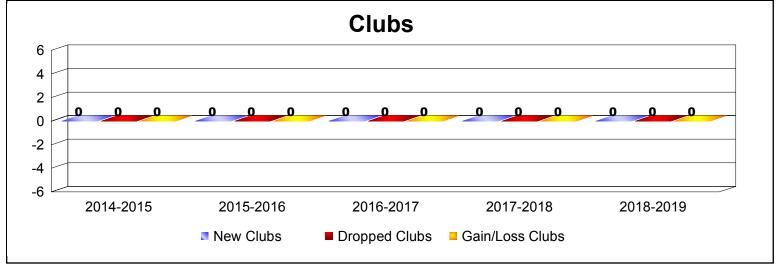
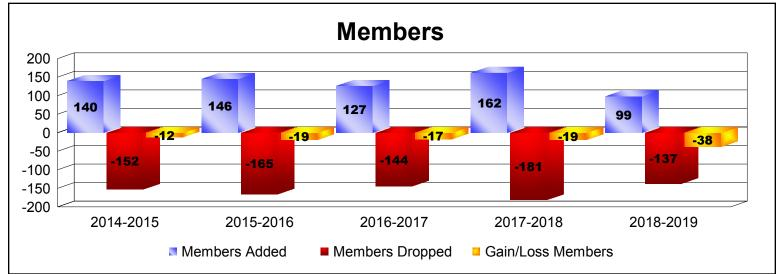
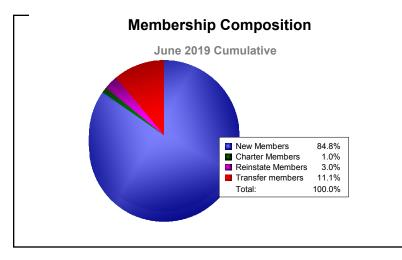
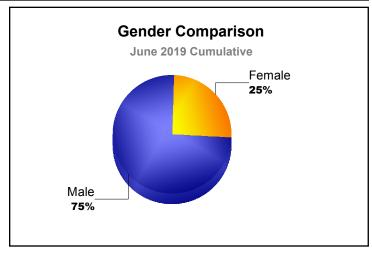
District 105SW As of June 2019 Cumulative

Year	New Clubs	Dropped Clubs	Gain/ Loss Clubs	New Members	Charter Members	Reinstate Members	Transfer Members	Total Member Added	Total Members Dropped	Gain/ Loss Members
2014-2015	0	0	0	117	2	2	19	140	-152	-12
2015-2016	0	0	0	123	0	3	20	146	-165	-19
2016-2017	0	0	0	110	2	4	11	127	-144	-17
2017-2018	0	0	0	134	0	11	17	162	-181	-19
2018-2019	0	0	0	84	1	3	11	99	-137	-38
Average	0	0	0	114	1	5	16	135	-156	-21









MBR0065 Page 1 of 1 10/3/2019 3:10:51PM